POLISH POLAR RESEARCH	14	4	441-454	1993
-----------------------	----	---	---------	------

Stanisław RAKUSA-SUSZCZEWSKI¹ and Kazimierz SIERAKOWSKI²

¹Department of Antarctic Biology Polish Academy of Sciences Ustrzycka str., 10 02-141 Warszawa, POLAND

²Department of Vertebrate Ecology Institute of Ecology Polish Academy of Sciences 05-092 Łomianki, POLAND

Pinnipeds in Admiralty Bay King George Island, South Shetlands (1988-1992)

ABSTRACT: Pinnipeds were monitored in Admiralty Bay between 1988 and 1992. No particular trends during this period were found, but seasonal changes in each are distinct. It is suggested that the phenology of pinnipeds and that of penguins ensures low competition for food between these groups.

K e y w o r d s: Antarctic, South Shetlands, Admiralty Bay, Pinnipedia.

Introduction

Pinnipedia censuses have been conducted in the South Shetland Islands during summer by Laws (1953), Aquayo (1970), Krylov and Medvedev (1972), Müller-Schwarze et al. (1978), Vergani, Lewis and Stanganelli (1987), Bengtson et al. (1990) and Vergini and Stanganelli (1990).

Monitoring of pinnipeds in Admiralty Bay commenced after the establishment of "Arctowski" Station in 1977 (Presler 1980, Myrcha and Teliga 1980, Woyciechowski 1980, Krzemiński 1981, Jabłoński, Krzemiński and Zdzitowiecki 1987, Sierakowski 1992, Lesiński 1993). This paper reports the results of a five year census of five pinniped species in Admiralty Bay.

Methods

Pinnipeds on the west coast of Admiralty Bay (SSSI No. 8) (Fig. 1) were counted at least every ten-days between 1988 and 1992. L. carcinophagus

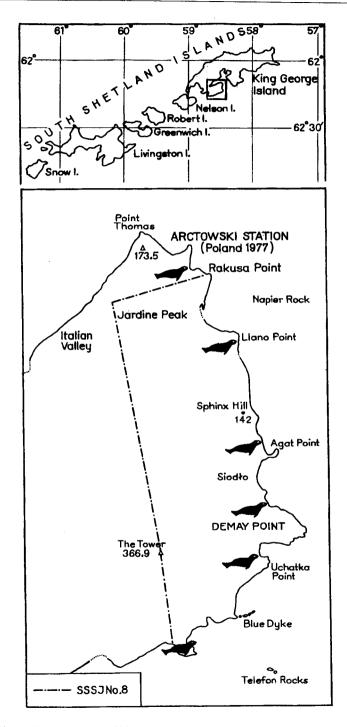


Fig. 1. The study area (SSSI No. 8) on western shores of Admiralty Bay.

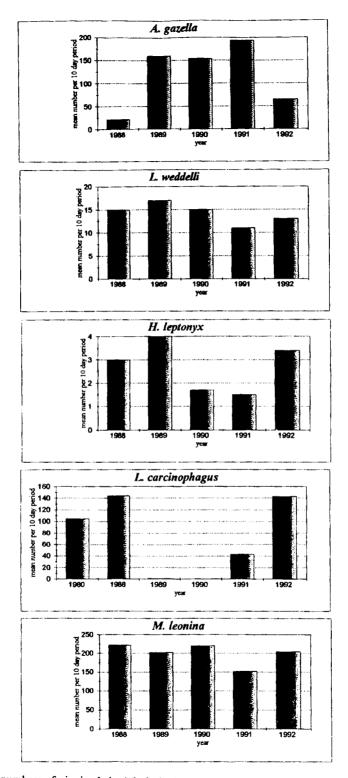


Fig. 2. Mean numbers of pinnipeds in Admiralty Bay at ten day intervals over a year. Data for L. carcinophagus include 1980.

numbers from 1980 were provided by Wasilewski (unpubl.). Where counting was more frequent, the arithmetic mean for that period is given. The number of Crabeater seals on ice in the bay was determined through binoculars and/or from a boat. To obtain the total number of seals during the breeding period(s), the number of juveniles should be added to the number of adult specimens in the tables. Sex was not determined. The mean number of pinnipeds in the investigated area during 1988–1992 period was calculated by dividing the number of all specimens noted in a given month by the number of observations (n). In the case of *L. carcinophagus*, data from 1980 were also included. The total number of specimens observed during the year is the sum of the numbers from each ten-day period.

Through the five-year study the means for each ten-day period, including standard deviations for each month and their respective means for each year, were calculated. In the case of L. carcinophagus data from 1980 were also included.

Results and discussion

Five pinniped species were noted in the bay throughout the study:

- 1. Arctocephalus gazella Peters, 1875
- 2. Leptonychotes weddelli (Lesson, 1826)
- 3. Hydrurga leptonyx (Blainville, 1820)
- 4. Lobodon carcinophagus (Hombron et Jacquinot, 1842)
- 5. Mirounga leonina (Linnaeus, 1758).

One specimen of *Ommatophoca rossi* (Gray, 1844) was observed on 12th July 1992.

Arctocephalus gazella (Table I)

In March and July, Jabłoński, Krzemiński and Zdzitowiecki (1987) counted 447 and 347 individuals respectively of this species on the west coast of Admiralty Bay (SSSI No. 8). Similarly, in February 1980 and 1981, there were 352 and 662 individuals respectively. During the summer of 1986/87 Bengtson et al. (1990) noted 3644 Fur seals on King George Island, although this number did not include those in Admiralty Bay. *A. gazella* is present in Admiralty Bay all over the year, but its abundance shows considerable seasonal changes (Tab. I). There are two peaks in numbers during the year, first from February to April and second from July to September.

Changes in A. gazella numbers in Admiralty Bay over the year during our study were considerable (Fig. 2). A comparison between the number of A. gazella at the beginning of the 80's (Jabłoński, Krzemiński and Zdzitowiecki 1987) with the same months in this study, however, does not suggest that the

Tablel

Numbers of A. gas	<i>ella</i> in Admiralty	Bay at ten day	intervals, ov	er 5 vear period.

Month	10-day period	1988	1989	1990	1991	1992	x , n, SD.
1	1 2 3	5 18 24	1 	2 	7 15 32	4 1 66	x = 30 SD = 51 n = 12
2	1	32	107		583	613	x = 373
	2	47	150		604		SD = 288
	3	69	222	890	699	463	n = 12
3	1	116	416	932	1147	335	x = 632
	2	148	458	1004	1716	415	SD = 492
	3	107	333	983	1298	69	n = 15
4	1	53	403	458	212	103	x = 127
	2	41		126	198	33	SD = 139
	3	9	47	51	34	7	n = 14
5	1	4	-	24	23	14	x = 14
	2	1	-	6	-	44	SD = 13
	3	2	28	4	11	7	n = 12
6	1 2 3	5 2 		27 36 53	2 1 0	1 7 11	x = 13 SD = 17 n = 11
7	1	1	-	71	2	5	x = 44
	2	3	52	65	0	1	SD = 100
	3	8	392	2	0	10	n = 14
8	1	1		1	0	41	x = 24
	2	5		4	0	2	SD = 42
	3	14	101	133	0	11	n = 13
9	1 2 3	2 0 1	216 _	0 0 1	0 5 1	0 15 1	x = 19 SD = 57 n = 13
10	1	0		0	0	1	x = 10
	2	0	108	0	0	9	SD = 29
	3	0		5	0	2	n = 13
11	1	0	4	1	0	0	x = 0.4
	2	0		1	0	0	SD = 1
	3	0	0	0	0	0	n = 14
12	1 2 3	0 0 0	0 0	0 0 1	0 0 -	0 0 0	x = 0.1 SD = 0.3 n = 13
Σ	, ,	$ \begin{array}{c} 718 \\ x = 21 \\ n = 35 \end{array} $	3038 x=160 n=19	5069 x = 154 n = 33	6590 x = 194 n = 34	2291 x = 65 n = 35	17706

numbers of this species in Admiralty Bay have changed, but it should be noted that *A. gazella* does not breed in Admiralty Bay. Bengtson et al. (1990) concluded that the number of *A. gazella* on the South Shetland Islands has increased.

Leptonychotes weddelli (Table II)

In Admiralty Bay Weddell seals occur throughout the year, both on the shores in summer in the Fildes Peninsula region at the western end of King George Island; Krylov and Medvedev (1972) counted 59 individuals, with similar densities as in Admiralty Bay.

Abundance of L. weddelli shows only small seasonal changes in Admiralty Bay. This species is most numerous from November to January. Breeding (Tab. II) starts at the beginning of September (Myrcha and Teliga 1980, Presler 1980, Sierakowski 1992). Pups constitute about one tenth of these numbers. No trend in L. weddelli numbers was evident in this work (Fig. 2).

Hydrurga leptonyx (Table III)

The Leopard seal is the least numerous pinniped species in Admiralty Bay. The highest number (ca. 60 individuals) was observed in this region by Myrcha and Teliga (1980) on the 20th of October 1978; October was also the month when maximum numbers occurred in this study. Changes in *H. leptonyx* from year to year (Fig. 2) were small, and any trend was observed.

Lobodon carcinophagus (Table IV)

In Admiralty Bay Crabeater seals occur on pack- and fast-ice. This species occurs only seasonally from the end of July to the end of December. Peak numbers occur in August, September and October (Tab. IV). Changes in numbers during five years of this study were significant and dependent on the presence of ice in the bay. Assuming 307 specimens as multi-year average for September, this equates to 8 specimens per square nautical mile. This is much higher than average density of this species on pack-ice (1.98 specimens per nM^2) in the open ocean zone (Erickson and Hanson 1990).

Mirounga leonina (Table V)

In 1957/58 in the South Shetland Islands, about 7515 Southern elephant seals were reported (Aquaya 1970). Between 28th of January and 20th of February 1968, Krylov and Medvedev (1972) observed 839 elephant seals on the Fildes Peninsula. Summer studies on this species on Stranger Point, King

Т	a	b	1	е	П
1	а	D	1	е	11

Month	10-day period	1988	1989	1990	1991	1992	x , n, SD.
1	1	24	29	17	19	22	x = 22
	2	22	_		14	39	SD = 8
	3	21	—	12	16	34	n = 12
2	1	15	7	_	34	16	x = 16
	2	17	11	-	18	_	SD = 5
	3	12	20	9	24	8	n=12
3	I	13	24	17	7	16	x = 16
	2	9	20	29	7	14	SD = 7
	3	12	19	25	10	11	n = 15
4	1	5	10	16	12	4	x = 10
	2	13		14	7	9	SD=4
	3	14	6	11	3	15	n = 14
5	1	7		9	4	5	x = 6
	2	12	-	5	-	9	SD = 3
	3	5	5	3	2	0	n = 12
6	1	6	—	7	0	0	x = 3
	2	1	-	5	2	0	SD = 3
	3	-	—	6	2	0	n=11
7	1	3	-	8	1	0	x = 8
	2	11		7	2	1	SD = 9
	3	20	28	3	2	3	n = 14
8	1	18	21	7	4	1	x = 12
	2	21	_	8	8	4	SD = 8
	3	25	_	24	18	3	n = 13
9	1	22 (1)	11	1	9	10	x = 14 adult
	2	13 (1)	23 (2)	12 (1)	7	7	SD = 8
	3	16 (1)		14 (2)	31	11 (2)	n=13
10	1	14 (6)	_	17 (2)	3	13 (2)	x = 16 adult
	2	9 (4)	9 (2)	29 (2)	2 (2)	18 (3)	SD = 13
	3	7 (1)	-	35 (2)	5 (2)	49 (3)	n=13
11	1	12 (1)	22 (1)	23	24	36 (1)	x = 22 adult
	2	18		26	16	36 (2)	SD = 7
	3	18	24 (1)	18	11 (1)	28	n = 14
12	1	22	16	28	13 (1)	18	x = 20 adult
	2	21	-	15	21 (2)	14	SD = 6
	3	30	15	32	-	16	n=13

George Island (Vergani and Stanganelli 1990) showed significant changes of its abundance over a multi-year study. The maximum number of Elephant seals in this region was 919 individuals. In Admiralty Bay *M. leonina* occurs year round,

Table III

Month	10-day period	1988	1989	1990	1991	1992	x, n, SD.
1	1	4	3	0	3	5	x=2.7
	2	3	_	_	3	2	SD = 1.4
	3	3	_	0	2	4	n = 12
2	1	1	0	_	0	1	x = 0.4
	2	2	0	-	0	-	SD = 0.6
	3	0	0	0	0	1	n=12
3	1	0	0	1	0	1	x=0.5
	2	0	0	1	0	2	SD = 0.7
	3	0	0	1	0	2	n=15
4	1	0	0	1	0	2	x = 0.4
	2	0		0	0	1	SD = 0.6
	3	0	0	0	0	1	n = 14
5	1	0	-	0	0	1	x = 0.25
	2	0	-	0	-	0	SD = 0.6
	3	2	0	0	0	0	n=12
6	1	0	-	0	0	0	x = 0.1
	2	1	-	0	0	0	SD = 0.3
	3		-	0	0	0	n=1
7	1	0		0	0	0	x = 0.4
	2	1	1	0	0	0	SD = 0.6
	3	2	1	0	0	0	n=14
8	1	0	-	0	0	0	x = 0.5
	2	1	-	0	0	4	SD = 1.1
	3	0	1	0	0	1	n=13
9	1	0	-	0	0	2	x=4.2
	2	0	0	0	2	4	SD = 7.2
	3	4	27	2	13	5	n=14
10	1	23	32	5	5	6	x = 14.3
	2	31	17	9	9	19	SD = 9.4
	3	19		16	2	7	n=14
11	1	5	0	3	2	9	x = 3.8
	2	3	-	2	1	9	SD = 3.1
	3	4	0	3	3	10	n=14
12	1	2	0	2	3	8	x = 3.3
	2	3	-	6	2	8	SD = 2.5
	3	2	0	3		4	n=13

Numbers of H. leptonyx in Admiralty Bay at ten day intervals, over a 5 year period.

and is one of the most numerous of the breeding pinnipeds in the area. Pups constitute about 10% of the population. Abundance of this species showed no significant trend (Fig. 2) in this five years study.

Table IV

Numbers of L. carcine	ophagus in Admiral	y Bay at ten day int	tervals, over a 6 year period.

Month	10-day period	1980	1988	1989	1990	1991	1992	x, n, SD.
1	1	0	0	0	0	0	0	x = 0
Ìl	2	0	0	0	_	0	0	SD = 0
	3	0	0	0	0	0	0	n=17
2	1	0	0	0	_	0	0	$\mathbf{x} = 0$
	2	0	0	0	_	0	_	SD = 0
	3	0	0	0	0	0	0	n = 18
3	1	0	0	0	0	0	0	$\mathbf{x} = 0$
	2	0	0	0	0	0	0	SD = 0
	3	0	0	0	0	0	0	n = 18
4	1	0	0	0	0	0	0	x = 0.06
	2	0	0	_	0	1	0	SD = 0.2
	3	0	0	0	0	0	0	n=17
5	1	0	0	_	0	0	0	$\mathbf{x} = 0$
	2	0	0	-	0	—	0	SD = 0
	3	0	0	0	0	0	0	n=15
6	1	0	0	_	0	0	0	$\mathbf{x} = 0$
	2	0	0	-	0	0	0	SD = 0
	3	0	-	-	0	0	0	n=14
7	1	0	0	-	0	0	0	x = 49
	2	0	0	0	0	0		SD = 197
	3	0	3	1	0	0	836	n=17
8	1	0	92	_	0	0	833	x = 268
	2	0	644	-	1	0	1527	SD = 441
	3	0	829	2	1	0	357	n=16
9	1	31	1305	-	1	103	338	x = 307
	2	548	1228	1	1	10	270	SD = 396
	3	489	441	9	1	121	327	n=17
10	1	1534	120	2	1	795	195	x = 278
	2	793	110	6	1	357	128	SD = 398
	3	400	102	-	1	88	97	n = 17
11	1	0	50	0	1	0	41	x = 13
	2	0	40		1	1	30	SD = 18
	3	0	30	0	1	0	24	n = 17
12	1	0	30	0	1	1	12	x = 5
	2	0	15	-	1	0	0	SD = 8
	3	0	15	0	1	-	0	n=16

Five pinniped species occurring in Admiralty Bay show characteristic changes in numbers at particular periods of the year. Species feeding mainly on krill (Fur seals and Crabeater seals) are present at different time, with the former being most numerous in March, and the latter in September. Although

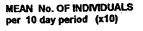
Table V

Month	10-day period	1988	1989	1990	1991	1992	x , n, SD.
1	1	592	638	623 (11)	505	618	x = 586
	2	624	-	_	484	670	SD == 89
	3	581		455	468	768	n=12
2	1	486	543	-	512	668	x=376
	2	405	344	-	312	_	SD = 152
	3	340	174	201	145	379	n = 12
3	1	251	97	247	112	254	x = 194
	2	227	57	273	131	225	SD = 70
	3	193	103	269	238	232	n = 15
4	1	119	187	258	225	148	x = 160
	2	152	_	207	126	191	SD = 46
	3	116	108	173	124	104	n=14
5	1	115	_	161	91	136	x=86
	2	81	-	114	-	80	SD = 44
	3	96	29	92	1	33	n = 12
6	1	75	_	93	0	26	x = 39
	2	53	_	82	0	28	SD = 34
	3	-	-	65	1	2	n = l l
7	1	25	_	58	0	0	x = 19
	2	47	1	43	0	0	SD = 21
	3	32	47	11	0	2	n = 14
8	1	19	-	1	0	1	x = 3
	2	11	-	1	0	0	SD = 5
	3	2	3	2	0	1	n=13
9	+ 1	5	-	0	0	4	x = 11 adult
	2	3	10	9	0	9	SD = 15
	3	24		56 (3)	2	20	n=13
10	1	115	_	131 (30)	1	32 (9)	x = 139 adult
	2	132 (1)	184 (61)	336 (119)	49 (19)	126 (49)	SD = 110
	3	143 (13)	_	378 (157)	4	181 (140)	n=13
11	1	204 (21)	146 (127)		180 (191)		
	2	371 (20)	—			273 (153)	
	3	468 (17)	391 (78)	533 (153)	332 (128)	367 (147)	n = 14
12	1	502 (8)	258 (66)	641 (57)	363 (107)		x = 500 adult
	2	575 (1)	-	760 (11)	466 (61)	431 (75)	SD = 121
	3	585	519 (25)	433	-	523 (54)	n=13

Numbers of *M. leonina* in Admiralty Bay at ten day intervals, over a 5 year period.

Elephant seals and Weddell seals reach maximum numbers in the same months, they do not feed predominantly on krill. Leopard seals are most numerous in October, after Crabeaters breed and during hatching of penguins; the latter become the main food of leopard seals at this time (cf. Siniff and Stone 1985).

Yearly changes of mean numbers of pinnipeds and mean numbers of penguins (according to Myrcha 1993) are presented in Fig. 3. Both pinnipeds and penguins, as krill and fish consumers, are potential competitors for these



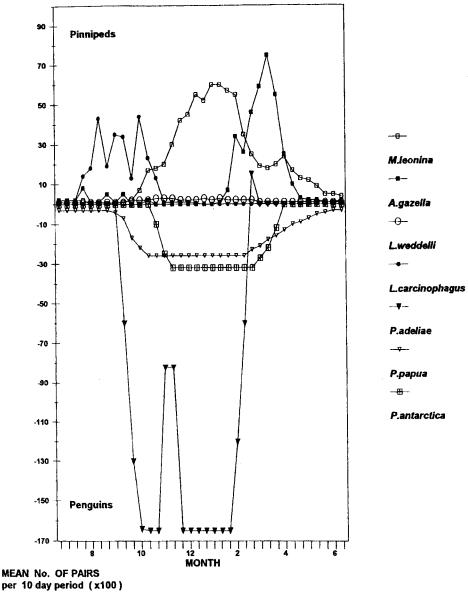


Fig. 3. Changes in the abundance of adult pinnipeds and penguins in Admiralty Bay throughout the year — mean values.

food resources. Different phenology of some of these species, however, ensures that the level of this competition is relatively low.

Acknowledgments. Thanks are due to Stuart Donachie, Katarzyna Janiec and Barbara Leszczyńska for their help. Critical comments of I.L. Boyd are gratefully appreciated.

References

AGUAYOA. L. 1970. Census of pinnipedia in the South Shetland Istands in: M.W. Holdgate (ed.). Antarctic Ecology. Academic Press, London; 395-397.

- BENGTSON J.L., FERM L.M., HARKONEN T.J. and STEWART B.S., 1990. Abundance of Antarctic Fur seals in the South Shetland Islands, Antarctica, during the 1986/87 austral summer. In: K.R. Kerry and G. Hempel (eds.), Antarctic Ecosystems, Ecological Change and Conservation. Springer-Verlag, Berlin, Heidelberg; 265-270.
- ERICKSON A.W. and HANSON M.B., 1990. Continental estimates and population trends of Antarctic ice seals. In: K.R. Kerry and G. Hempel (eds.), Antarctic Ecosystems. Ecological Change and Conservation. Springer-Verlag, Berlin, Heidelberg; 253-264.
- JABŁOŃSKI B., KRZEMIŃSKI W. and ZDZITOWIECKI K., 1987. Distribution and number of Fur seals, Arctocephalus gazella (Peters, 1875) of King George Island (South Shetlands). -- Acta Zool. Cracov., 30: 119-136.
- KRYLOV V.I. and MEDVEDEV L.P., 1972. A study of fin-footed aboard the vessels "Professor Viese" and "Ob" 1967/68. -- Inform. Bull., SAE, 83: 87-93.
- KRZEMIŃSKI W., 1981. Southern elephant seal (*Mirounga leonina* L.) of Admiralty Bay (King George Island, South Shetland Islands). Its number and activity during the moulting season in summer 1978/1979. — Pol. Polar Res., 2: 143-152.
- LAWS R.M., 1953. The seals of the Falkland Islands and Dependencies. Onyx, 2: 87-97.
- LESINSKI G., 1993. Monitoring of birds and pinnipedians on King George Island (South Shetland Islands) in 1989/1990. Pol. Polar Res., 14: 75-89.
- MÜLLER-SCHWARZE D., WALLTZ E.C., TRIVELPIECE W. and VOLKMAN N.J., 1978. Breeding status of southern Elephant seals at King George Island. — Antarct. J. US, 13: 157-158.
- MYRCHA A., 1993. Birds. In: S. Rakusa-Suszczewski (ed.), The Maritime Antarctic Coastal Ecosystem of Admiralty Bay. Department of Antarctic Biology, Polish Academy of Sciences, 129-141.
- MYRCHA A. and TELIGA K., 1980. Observation of pinnipedian mammals in the vicinity of Arctowski station (King George Island) in 1978. — Pol. Polar Res., 1: 117-126.
- PRESLER P., 1980. Phenological and physiographical observations carried out during the first wintering at the Arctowski Station in 1977. Pol. Arch. Hydrobiol., 27: 245-252.
- SIERAKOWSKI K., 1992. Birds and mammals in the region of SSSI No. 8 in the season 1988/89 (South Shetland Islands, King George, Admiralty Bay). — Pol. Polar Res., 12: 25-54.
- SINIFF D.B. and STONE S., 1985. The role of the Leopard seal in the tropho-dyamics of the Antarctic marine ecosystem. In: W.R. Siegfried, P.R. Condy and R.M. Laws (eds.), Antarctic Nutrient Cycles and Food Webs. Springer-Verlag, Berlin, Heidelberg; 555-560.
- VERGANI D.F., LEWIS M.N. and STANGANELLI Z.B., 1987. Observation on haul out patterns and trends of the breeding populations of southern Elephant seal at Peninsula Valdes (Patagonia) and Stranger Poing (25 de mayo-King George Is.). — SC-CCAMLR-VI/BG, 36: 1-9.

- VERGANI D.F. and STANGANELLI Z.B., 1990. Fluctuations in breeding populations of Elephant seals Mirounga leonina at Stranger Point, King George Island 1980-1988. In:
- K.R. Kerry and G. Hempel (eds.), Antarctic Ecosystems. Ecological Change and Conservation. Springer-Verlag, Berlin, Heidelberg; 241-245.
 WOYCIECHOWSKI M., 1980. Numbers and activity of Weddell seal (Leptonychotes weddelli
 - Lesson) in the Admiralty Bay (King George Island, South Shetland Islands) in summer 1978/79. Pol. Polar Res., 1: 207-216.

Revised and accepted October 10, 1994

Streszczenie

W niniejszej pracy przedstawiono wyniki monitoringu pięciu gatunków płetwonogich (Pinnipedia), obserwowanych regularnie w Zatoce Admiralicji (Arctocephalus gazella, Lobodon carcinophagus, Leptonychotes weddelli, Mirounga leonina i Hydrurga leptonyx). Nie zauważono żadnych określonych tendencji zmian populacji tych gatunków, a jedynie ich wyraźne wahania sezonowe. Porównanie zmian liczebności płetwonogich i pingwinów w badanym obszarze wydaje się wskazywać na niską konkurencję pokarmową pomiędzy tymi gatunkami zwierząt w cyklu rocznym.