www.czasopisma.pan.pl

www.journals.pan.pl

Vol. 48, No. 2, pp. 281–285 (2023), doi: 10.24425/aoa.2023.144270

Technical Note

Corrected Long-Term Time-Average Sound Level of Amplitude-Modulated Wind Turbine Noise

Rufin MAKAREWICZ, Maciej BUSZKIEWICZ*

Faculty of Physics, Adam Mickiewicz University Poznań, Poland

*Corresponding Author e-mail: maciej.buszkiewicz@amu.edu.pl

(received August 20, 2022; accepted November 15, 2022)

Amplitude-modulated noise from a single wind turbine is considered. The time-varying modulation depth D_m and the short time-average sound level $L_{\text{Aeq},\tau}$ (with $\tau = 20$ s) are measured at the reference distance d_* . Due to amplitude modulation, a penalty has to be added to $L_{\text{Aeq},\tau}$. The paper shows how to calculate the corrected long-term time-average sound level $\hat{L}_{\text{Aeq},T}$ (with $T \gg 20$ s), which accounts for amplitude modulation at any distance $d \neq d_*$ from the wind turbine. The proposed methodology needs to be tested by research.

Keywords: wind turbine noise; amplitude modulation; annoyance.

Copyright © 2023 The Author(s). This is an open-access article distributed under the terms of the Creative Commons Attribution-ShareAlike 4.0 International (CC BY-SA 4.0 https://creativecommons.org/licenses/by-sa/4.0/) which permits use, distribution, and reproduction in any medium, provided that the article is properly cited. In any case of remix, adapt, or build upon the material, the modified material must be licensed under identical terms.

1. Introduction

Noise generation and the propagation of noise from a single wind turbine are analyzed. Under certain conditions, the A-weighted sound pressure level L_{pA} of wind turbine noise (WTN) is modulated with the blade passing frequency f_m . Figure 1 shows pulses of duration $\tau \approx 1/f_m$ and the time-varying modulation depth $-D_m$. In two studies (VON HÜNERBEIN, PIPER, 2015; RenewableUK, 2013), D_m is defined as the difference between the mean peak and the mean trough in the A-weighted RMS time series for any consecutive group

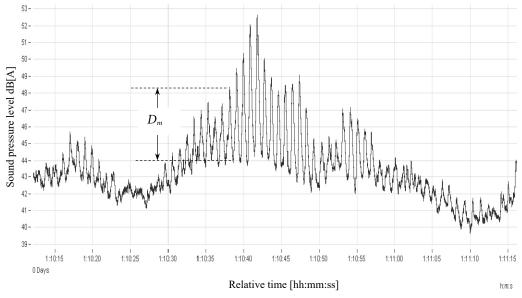


Fig. 1. Amplitude modulation of WTN recorded in a far field location (Di Napoli, 2011).



of 12 pulses that occur during the τ = 20 s time interval.

Suppose every WTN segment of $\tau = 20$ s duration is characterized by the short term time-average sound level $L_{\text{Aeq},\tau}$ and modulation depth D_m . Recent studies prove that amplitude modulation increases WTN annoyance (ALAMIR *et al.*, 2021; LOTINGA, 2021). Therefore, a penalty k [dB] is to be added to the measured or calculated value of the short-term time-average sound level (MAKAREWICZ, 2022):

$$\widehat{L}_{\text{Aeq},\tau} = L_{\text{Aeq},\tau} + k \text{ [dB]}.$$
(1)

Figure 2 shows the old penalty scheme published in (RenewableUK, 2013). For a small amplitude depth, $0 < D_m < 3$ dB, there is no penalty at all, k = 0. When 3 dB $< D_m < 10$ dB, the penaltykincreases linearly from 3 dB to 6 dB. Finally, for D_m exceeding 10 dB, the penalty equals 6 dB. Table 1 contains discrete values of D_m and k. An alternative penalty scheme is proposed by VIRJONEN at al. (2019). Problem of WTN modulation was also discussed in numerous articles (BASS et al., 2016; BOWDLER et al., 2018; HANSEN et al., 2018).

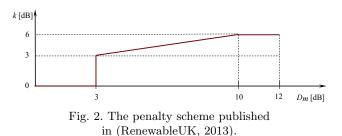


Table 1. Discrete values of modulation depth D_m and corresponding penalty k.

$\begin{bmatrix} D_m \\ [dB] \end{bmatrix}$	0	1	2	3	4	5	6	7	8	9	10	11	12
$\begin{bmatrix} k \\ [dB] \end{bmatrix}$	0	0	0	3	$3\frac{3}{7}$	$3\frac{6}{7}$	$4\frac{2}{7}$	$4\frac{5}{7}$	$5\frac{1}{7}$	$5\frac{4}{7}$	6	6	6

2. Noise measurements

When T denotes the time duration of WTN, $N = T/\tau$ measurements at the distance d_* of the short-term A-weighted time-average sound levels $L_{\text{Aeq},\tau}^{(i)}$ and modulation depths $D_m^{(i)}$ (Fig. 3) provide complete information on WTN. It is assumed that $n \ll N$ values of $L_{\text{Aeq},\tau}^{(i)}$, $D_m^{(i)}$ yield not complete but "good enough" information. The methodology of $L_{\text{Aeq},\tau}$ and D_m measurements one finds in (HANSEN *et al.*, 2017; RenewableUK, 2013; IEC 61400-11, 2012). Figure 4 shows the turbine-receiver arrangement.

Figures 5 and 6 present the results of measurements with the upper and lower limits of the short-term A-weighted time-average sound levels

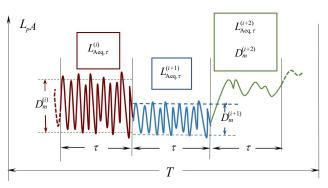


Fig. 3. Time variation of A-weighted sound level L_{pA} characterized by series of pairs, $L_{Aeq.\tau}^{(i)}$, $D_m^{(i)}$.

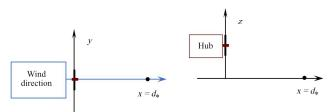


Fig. 4. Measurements of $L_{Aeq,\tau}^{(i)}$ and $D_m^{(i)}$ at the reference distance d_* .

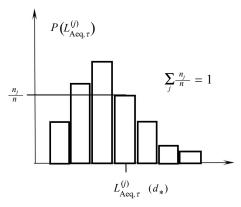


Fig. 5. Histogram of short-term A-weighted time-average sound levels at the reference distance d_* .

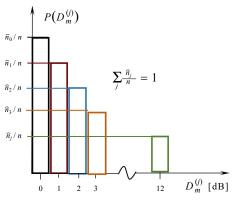


Fig. 6. Histogram of modulation depths. The probability $P = \hat{n}_0/n$, obtained for $D_m = 0$, corresponds to nonmodulated intervals τ (Fig. 3).

(e.g., $L_{Aeq,\tau}^{(j)}$ - 2.5 dB; $L_{Aeq,\tau}^{(j)}$ + 2.5 dB) and modulation depths (e.g., $D_m^{(j)}$ - 0.5 dB; $D_m^{(j)}$ + 0.5 dB).

3. Theory

The long-term A-weighted time-average sound level is defined as (American National Standards Institute [ANSI], 2020; ISO 1996-1, 2016):

$$L_{\text{Aeq},T} = 10 \log \frac{\langle p_A^2 \rangle_T}{p_o^2}, \qquad p_o = 20 \text{ }\mu\text{Pa}, \qquad (2)$$

where (Fig. 5)

$$\frac{\langle p_A^2 \rangle_T}{p_o^2} = \frac{1}{T} \int_0^T \frac{p_A^2}{p_o^2} \,\mathrm{d}t = \sum_j P\left(L_{\mathrm{Aeq},\tau}^{(j)}\right) \cdot 10^{0.1 L_{\mathrm{Aeq},\tau}^{(j)}} \tag{3}$$

represents the long-term A-weighted time-average squared sound pressure for the interval $T \gg \tau$ (e.g., one or a few hours). The two above expressions yield $L_{\text{Aeq},T}$ at the reference distance d_* , where the measurements $L_{\text{Aeq},\tau}^{(i)}$ have been performed (Fig. 5). How can these results be used for $L_{\text{Aeq},T}$ prediction at any distance, $d \neq d_*$? When the distance d between the turbine and the receiver exceeds the double rotor disc diameter, the turbine blades could be replaced by a point source at the hub height (MAKAREWICZ, 2011; ECOTIÈRE, 2015). The momentary A-weighted squared sound pressure can be written as (FORSSÉN *et al.*, 2010; Australian Standard AS 4959, 2010; PLOVSING, SØNDERGAARD, 2011):

$$\frac{p_A^2(t)}{p_o^2} = \frac{W_A(t)}{W_o} \cdot F(d), \qquad W_o = 10^{-12} \text{ [W]}, \quad (4)$$

where $W_A(t)$ and F(d) represent the A-weighted sound power and propagation function, respectively. When noise measurements are carried out with a microphone on the perfectly reflecting board and noise propagation is governed by geometrical spreading and air absorption, then (IEC 61400-11, 2012):

$$F(d) = 4 \cdot \frac{d_o^2}{4\pi d^2} \exp\left(-\alpha \frac{d}{d_o}\right), \qquad d_o = 1 \text{ m.}$$
(5)

Symbol α [1/m] denotes the representative air absorption coefficient for the noise spectrum, which equals $\alpha \approx 1.15 \cdot 10^{-3}$ [1/m] (Swedish Environmental Protection Agency [SEPA], 2001). More complicated propagation functions F(d,...) are discussed by HANSEN *et al.* (2017).

For the reference distances d_* and the distance $d \neq d_*$, the short-term A-weighted time average squared sound pressure takes the form (Eq. (4)):

$$\frac{\langle p_A^2 \rangle_{d_*,\tau}}{p_o^2} = \frac{\langle W_A \rangle_{\tau}}{W_o} \cdot F(d_*), \quad \frac{\langle p_A^2 \rangle_{\tau}}{p_o^2} = \frac{\langle W_A \rangle_{\tau}}{W_o} \cdot F(d), \quad (6)$$

where $\langle W_A \rangle_{\tau}$ represents the short-term A-weighted time-average sound power. Consequently, Eq. (3) yields the long-term A-weighted time-average squared sound pressure at the distance $d \neq d_*$,

$$\frac{(p_A^2)_T}{p_o^2} = \frac{F(d)}{F(d_*)} \cdot \sum_j P\left(L_{\text{Aeq},\tau}^{(j)}\right) \cdot 10^{0.1 L_{\text{Aeq},\tau}^{(j)}}, \quad (7)$$

and Eqs. (2), (4), (7) combine into the long-term A-weighted time-average sound level:

$$L_{\text{Aeq},T}(d) = 10 \log J_* + 10 \log \frac{F(d)}{F(d_*)}, \quad d \neq d_*.$$
 (8)

Here (Fig. 5)

$$J_* = \sum_{j} P\left(L_{\text{Aeq},\tau}^{(j)}\right) \cdot 10^{0.1 L_{\text{Aeq},\tau}^{(j)}(d_*)}.$$
 (9)

For the simplest case (Eqs. (5) and (8)):

$$L_{\text{Aeq},T}(d) = 10 \log J_* - 20 \log \frac{d}{d_*} - 4.34\alpha \cdot (d - d_*).$$
(10)

Unfortunately, the value of J_* (Eq. (9)) does not take into account the annoyance increase due to amplitude modulation (ALAMIR *et al.*, 2021; LOTINGA, 2021). So, let us replace $L_{Aeq,\tau}^{(j)}$ with $L_{Aeq,\tau}^{(j)} + k_j$ (Eq. (1)) and write Eq. (9) again in a new form:

$$\widehat{J}_{*} = \sum_{j} P\left(L_{\text{Aeq},\tau}^{(j)}, k_{j}\right) \cdot 10^{0.1 \left[L_{\text{Aeq},\tau}^{(j)} + k_{j}\right]}.$$
 (11)

Symbol $P(L_{Aeq,\tau}^{(j)}, k_j)$ in Eq. (11) represents the unknown joint probability of co-occurrence of the shortterm time-average sound level $L_{Aeq,\tau}^{(j)}$ and penalty k_j , which depends on modulation depth $D_m^{(j)}$ (Table 1, Fig. 2). It is known that $L_{Aeq,\tau}^{(j)}$ increases with wind speed (HANSEN *et al.*, 2017). On the other hand, D_j was found to be not related to wind speed (PAULRAJ, VÄLISUO, 2017). Accordingly, penalty k_j does not depend on wind speed either. Because the joint probability of independent events is calculated as the probability of event A multiplied by the probability of event B, Eq. (11) can be written as follows:

$$\widehat{J}_{*} = \sum_{i} P\left(L_{\text{Aeq},\tau}^{(i)}\right) \cdot 10^{0.1 L_{\text{Aeq},\tau}^{(i)}(d_{*})} \cdot \sum_{j} P\left(k_{j}\right) \cdot 10^{0.1 k_{j}}.$$
(12)

Then, in view of the identities (ANS, 2020; ISO 1996-1, 2016):

$$\sum_{i} P\left(L_{\text{Aeq},\tau}^{(i)}\right) \cdot 10^{0.1 L_{\text{Aeq},\tau}^{(i)}} = \frac{1}{n} \sum_{i=1}^{n} 10^{0.1 L_{\text{Aeq},\tau}^{(i)}}$$
$$= 10^{0.1 L_{\text{Aeq},T}}, \qquad (13)$$

the combination of Eqs. (8) and (11) results in the corrected long-term A-weighted time-average sound level:

$$\widehat{L}_{\operatorname{Aeq},T} = L_{\operatorname{Aeq},T}(d) + \Delta \widehat{L}, \qquad (14)$$

www.czasopisma.pan.pl



where $L_{\text{Aeq},T}(d)$ represents the calculated long-term A-weighted time-average sound level at the distance $d \neq d_*$ (Eqs. (8) and (9)), and

$$\Delta \widehat{L} = 10 \log \left\{ \sum_{j} \frac{n_j}{n} 10^{0.1k_j} \right\}$$
(15)

represents the correction due to amplitude modulation (Fig. 6). Table 2 contains the measured values $D_m^{(j)}$, corresponding penalties k_j (Table 1) and measured probabilities $P(k_j)$ (Fig. 6).

Table 2. Modulation depth $D_m^{(j)}$ with the corresponding penalty k_j and probability $P(k_j)$ of its occurrence.

$D_m^{(j)}$ [dB]	0	1	2	3	4	5	6	7	8	9	10	11	12
k_{j}	0	0	0	3	$3\frac{3}{7}$	$3\frac{6}{7}$	$4\frac{2}{7}$	$4\frac{5}{7}$	$5\frac{1}{7}$	$5\frac{4}{7}$	6	6	6
$P(k_j)$	$\frac{n_o}{n}$	$\frac{n_1}{n}$	$\frac{n_2}{n}$	$\frac{n_3}{n}$	$\frac{n_4}{n}$	$\frac{n_5}{n}$	$\frac{n_6}{n}$	$\frac{n_7}{n}$	$\frac{n_8}{n}$	$\frac{n_9}{n}$	$\frac{n_{10}}{n}$	$\frac{n_{11}}{n}$	$\frac{n_{12}}{n}$

For example, let us determine the corrected onehour A-weighted time-average sound level, $\widehat{L}_{Aeq,1h}$ (Eq. (13)):

$$\widehat{L}_{\text{Aeq,1h}} = L_{\text{Aeq,1h}} + \Delta \widehat{L}.$$
 (16)

Making use of n = 180 values of the measured short-time A-weighted average sound level, $L_{Aeq,20s}^{(j)}$, and n = 180values of the modulation depth $D_m^{(j)}$ (Table 3), Eq. (15) gives $\Delta \hat{L} = 2.5$ dB.

Table 3. Modulation depth $D_m^{(j)}$ with the corresponding penalty k_j and probability $P(k_j)$ of its occurrence for 180 values.

$\begin{bmatrix} D_m^{(j)} \\ [dB] \end{bmatrix}$	0	1	2	3	4	5	6	7	8	9	10
k_{j}	0	0	0	3	$3\frac{3}{7}$	$3\frac{6}{7}$	$4\frac{2}{7}$	$4\frac{5}{7}$	$5\frac{1}{7}$	$5\frac{4}{7}$	6
$P(k_j)$	$\frac{35}{180}$	$\frac{28}{180}$	$\frac{25}{180}$	$\frac{22}{180}$	$\frac{19}{180}$	$\frac{16}{180}$	$\frac{13}{180}$	$\frac{10}{180}$	$\frac{7}{180}$	$\frac{4}{180}$	$\frac{1}{180}$

When $L_{\text{Aeq},\tau}^{(j)}(d_*)$ (Fig. 5) is measured at the distance d_* with the microphone on the perfectly reflecting board, then in the simplest case of propagation (Eqs. (9) and (10)) the corrected long-term A-weighted time-average squared sound pressure at $d \neq d_*$ is determined by:

$$\widehat{L}_{\text{Aeq},T}(d) = 10 \log \sum_{j} \frac{n_{j}}{n} 10^{0.1 L_{\text{Aeq},\tau}^{(j)}(d_{\star})} - 20 \log \frac{d}{d_{\star}} - 4.34\alpha \cdot (d - d_{\star}) + \Delta \widehat{L}, \quad (17)$$

where $\alpha \approx 1.15 \cdot 10^{-3} [1/m]$ (SEPA, 2001).

4. Conclusions

The annoyance caused by WTN increases with modulation depth (ALAMIR *et al.*, 2021; LOTINGA, 2021). Input data of the methodology proposed here consists of the short-term time-average sound level $L_{\text{Aeq},\tau}$ (with $\tau = 20$ s) and D_m (Fig. 3) measured at the reference distance d_* . To find the corrected long-term timeaverage sound level $\hat{L}_{\text{Aeq},T}$ (with $T \gg \tau$), which takes into account annoyance increases due to modulation, one can use Eqs. (8), (9) or (14). When propagation depends mainly on geometrical spreading and air absorption, Eq. (17) is recommended. The proposed methodology needs to be tested by research.

References

- ALAMIR M.A., HANSEN K.L., CATCHESIDE P. (2021), Penalties applied to wind farm noise: current allowable limits, influencing factors, and their development, *Journal of Cleaner Production*, **295**: 126393, doi: 10.1016/j.jclepro.2021.126393.
- American National Standards Institute (2020), American National Standard Acoustical Terminology, S1.1-2013, Acoustical Society of America.
- Australian Standard AS 4959 (2010), Acoustics Measurements, Prediction and Assessment of Noise from Wind Turbine Generators, Standards Australia.
- BASS J. et al. (2016), Method for Rating Amplitude Modulation in Wind Turbine Noise, Institute of Acoustics, IOA Working Group, UK.
- BOWDLER D.B., CAND M., LEA H., HAYES M., IRVINE G. (2018), Wind turbine noise amplitude penalty considerations, [in:] *Proceedings of the Institute of Acoustics*, 40: 253–261.
- DI NAPOLI C. (2011), Long distance amplitude modulation of wind turbine noise, [in:] Fourth International Meeting on Wind Turbine Noise, Rome, Italy.
- ECOTIÈRE D. (2015), Can we really predict wind turbine noise with only one point source?, [in:] 6th International Meeting on Wind Turbine Noise, Glasgow.
- FORSSÉN F., SCHIFF M., PEDERSEN E., WAYE K.P. (2010), Wind turbine noise propagation over flat ground: measurements and predictions, *Acta Acustica* united with Acustica, 96(4): 753–760, doi: 10.3813/ AAA.918329.
- HANSEN C.H., DOOLAN C.J., HANSEN K.L. (2017), Wind Farm Noise: Measurements, Assessment and Control, John Wiley & Sons Ltd.
- HANSEN K.L., ZAJAMSEK B., HANSEN C.H. (2018), Towards a reasonable penalty for amplitude modulated wind turbine noise, *Acoustics Australia*, 46(1): 21–25, doi: 10.1007/s40857-018-0132-0.
- von HÜNERBEIN S., PIPER B. (2015), Affective response to amplitude modulated wind turbine noise, *Proceedings of Wind Turbine Noise 2015*, https://usir.salford.ac.uk/id/eprint/35663.

www.czasopisma.pan.pl

- 12. IEC 61400-11 (2012), Wind Turbines Part 11: Acoustic Noise Measurement Techniques, International Standard.
- ISO 1996-1 (2016), Acoustics Description, Measurement and Assessment of Environmental Noise – Part 1: Basic Quantities and Assessment Procedures, ISO Standards.
- 14. LOTINGA M.J.B. (2021), Subjective responses to wind turbine noise amplitude modulation: Pooled analysis of laboratory listening studies and synthesis of an AM character rating penalty, [in:] 9th International Conference on Wind Turbine Noise, Remote from Europe.
- MAKAREWICZ R. (2011), Is a wind turbine a point source?, The Journal of Acoustical Society of America, 129(2): 579–581, doi: 10.1121/1.3514426.
- MAKAREWICZ R. (2022), Proposed methodology for the annoyance penalty of amplitude modulated wind turbine noise, *Archives of Acoustics*, 47(1): 125–128, 2022, doi: 10.24425/aoa.2022.140738.

- PAULRAJ T., VÄLISUO P. (2017), Effect of wind speed and wind direction on amplitude modulation of wind turbine noise, [in:] Inter-Noise and Noise-Con Congress and Conference Proceedings, 255(2): 5479– 5489, Hong Kong.
- PLOVSING B., SØNDERGAARD B. (2011), Wind turbine noise propagation: Comparison of measurements and predictions by a method based on geometrical ray theory, *Noise Control Engineering Journal*, 59(1): 10–22, doi: 10.3397/1.3548871.
- 19. RenewableUK (2013), Template Planning Condition on Amplitude Modulation, Noise Guidance Notes.
- 20. Swedish Environmental Protection Agency (2001), Noise from Wind Turbines, Report 6241, Stockholm.
- VIRJONEN P., HONGISTO V., RADUN J. (2019), Annoyance penalty of periodically amplitude-modulated wide-band sound, *The Journal of Acoustical Society of America*, **146**(6): 4159–4170, doi: 10.1121/1.5133478.